

## CORPORATE AND ECONOMY NEWS

- Satin Creditcare Network: The microfinance institution has received board approval for the appointment of Monoj Agrawal as Chief Financial Officer (CFO) with effect from July 1, replacing Rakesh Sachdeva, who is retiring as CFO effective June 30. The board also approved the appointment of Joydeep Datta Gupta as an Additional Director for three years and the proposal to raise funds via non-convertible debentures up to Rs 5,000 crore in one or more tranches.
- Sun Pharmaceutical Industries: The company successfully completed the merger of Taro Pharmaceutical Industries with its subsidiary company. As part of this merger, Sun Pharma acquired all outstanding ordinary shares of Taro other than those already held by Sun Pharma or its affiliates.
- Shalby: The company has terminated its franchise agreement with Madhuban
  Orthopaedic and Multispecialty Surgical Hospital due to a breach of various
  terms and conditions of the agreement by the franchisee. There will not be any
  significant financial impact on the company's financial position.
- Craftsman Automation: The company signed a MoU with Sunbeam Lightweighting Solutions and Kedaara Capital to acquire the whole or part of the business of Sunbeam.
- Borosil Renewables: The company opened QIP and set the floor price at Rs 331.75 per share, which indicates a discount of 4.6% to the stock's previous close.
- **RBL Bank:** The bank will consider a fund-raising proposal through QIP on June 27.
- Amara Raja Energy & Mobility: Subsidiary Amara Raja Advanced Cell Technologies signed a technical licensing agreement with GIB EnergyX Slovakia s.r.o., a subsidiary of Gotion High-Tech Co. As part of the agreement, GIB EnergyX will license Gotion's world-class LFP technology for lithium-ion cells to Amara Raja Advanced Cell.
- **Zee Entertainment Enterprises:** Zee Media Kenya, a wholly-owned step-down subsidiary of the company, has been incorporated in Kenya.
- InterGlobe Aviation: ndiGo has doubled its frequency between Jeddah and Mumbai and will now operate 14 weekly flights starting August 15. With these additions, it will operate 42 weekly flights to Jeddah from five cities in India.
- Muthoot Capital Services: The company has received board approval to initiate registration as a corporate agent with the Insurance Regulatory and Development Authority of India (IRDAI).
- AU Small Finance Bank: The bank stated that the board will meet on June 27 to consider raising funds via private placement, QIP, preferential allotment, or any other alternative mode. The board will also consider borrowing or raising funds via debt instruments.
- Prestige Estates Projects: The Bengaluru-based real estate developer has selected four investment banks (Kotak Mahindra Capital, JP Morgan, JM Financial, and CLSA) as advisors for its major QIP (Qualified Institutional Placement) through which it plans to raise up to Rs 5,000 crore, according to two sources familiar with the matter. The QIP is likely to be launched in July-August this year.

| •                   | A Pantomath Group Cor | mpany      |
|---------------------|-----------------------|------------|
|                     | KET SCAN              |            |
| INDIA               | N INDICES             |            |
| Index               | Clsg                  | Chg        |
| BSE Sensex          | 77341                 | 0.17%      |
| Nifty               | 23538                 | 0.16%      |
| Bank Nifty          | 51704                 | 0.08%      |
| India Vix           | 14                    | 6.66%      |
| GLOB                | AL INDICES            |            |
| DJIA                | 39411                 | 0.67%      |
| Nasdaq              | 17501                 | -1.07%     |
| FTSE                | 8282                  | 0.53%      |
| CAC                 | 7707                  | 1.03%      |
| DAX                 | 18343                 | 0.99%      |
| Nikkei              | 39069                 | 0.54%      |
| Hang Seng           | 18096                 | 0.47%      |
| SECTOR              | INDEX (NSE            | <u>:</u> ) |
| IT                  | 35144                 | -0.16%     |
| Infra               | 8899                  | 0.15%      |
| Energy              | 40464                 | 0.02%      |
| FMCG                | 56393                 | 0.72%      |
| Pharma              | 19521                 | -0.04%     |
| Auto                | 25310                 | 0.87%      |
| Metals              | 9927                  | -0.64%     |
| Midcap              | 55577                 | 0.27%      |
| Nifty 500           | 22289                 | 0.24%      |
| DII/FII INVE        | STMENT (IN            | .CR.)      |
| DII                 | -                     | -820       |
| FII/FPI             |                       | -654       |
| Top Open I          | nterest Gair          | ners       |
| Symbol              | OI Chg                | % Chg      |
| VOLTAS              | 12.93%                | 1.76%      |
| ASTRAL              | 12.65%                | 4.66%      |
| INDIACEM            | 11.82%                | 1.40%      |
| CONCOR              | 11.05%                | -3.80%     |
| Top Open            | Interest Los          | ers        |
| CHAMBLFERT          | -26.00%               | -0.48%     |
| GRANULES            | -16.25%               | -0.71%     |
| NAVINFLUOR          | -13.17%               | -0.96%     |
| COROMANDEL          | -10.09%               | -0.62%     |
| FORE                | X MARKET              |            |
| USDINR              | 83.49                 | 0.04%      |
| EURINR              | 89.64                 | 0.06%      |
| СОММО               | DITY MARK             | EΤ         |
| Gold (\$/OZ)        | 2338.70               | -0.24%     |
| Silver(\$/OZ)       | 29.76                 | -0.29%     |
| Brent (\$/Bbl)      | 85.08                 | -0.08%     |
| Copper(\$/Lbs)      | 4.44                  | 0.40%      |
| Source: in.investir | ng.com; As on 8:10    | am IST     |

Source: in.investing.com; As on 8:10 am IST



#### **GLOBAL MARKETS**

#### **Global Market Update**

Global stock indexes were mixed on Monday ahead of a key U.S. inflation reading due this week, while the dollar eased slightly against the yen from levels that put investors on alert for Japanese intervention. The Dow Jones Industrial average hit a one-month high while the Nasdaq fell more than 1%. The Dow Jones Industrial Average rose 260.88 points, or 0.67%, to 39,411.21, the S&P 500 lost 16.75 points, or 0.31%, to 5,447.87 and the Nasdag Composite lost 192.54 points, or 1.09%, to 17,496.82.

#### **Crude Oil**

Oil prices were little changed on Tuesday as worries about China's economic recovery prospects offset supply concerns stemming from tensions in the Middle East and Ukrainian attacks on Russian refineries.

#### **Gift Nifty**

The GIFT Nifty is trading higher, indicating a positive start for the day. Nifty futures were trading at 23,566.50 at 07:00 am IST.



#### **Nifty Outlook:**

Nifty opened gap down on Monday, influenced by global cues. After an initial knee-jerk reaction, the index recovered and traded in a narrow range. Finally, Nifty settled on positive note at 23,538. Technically, since last couple of weeks, the index is consolidating in the band of 23,330-23,670. Thus, for fresh bullish momentum, index need to sustain above 23,670-23,700 zone. If it manages to sustain above 23,700, the rally could extend towards 24,000 levels. On the downside, 23,300 will act as strong support for the index..

#### **Bank Nifty Outlook:**

Bank Nifty opened on a weaker note. However, after initial nervousness, the index gained momentum and finally settled on a positive note at 51,704. Technically, the index has retested the recent breakout point and witness recovery, indicating strength. Thus, as long as index holds above 51,000 levels, buy-on-dips strategy should be adopted. On the higher side, 52,000 will act as immediate hurdle for the Bank Nifty, where trend line resistance is placed.

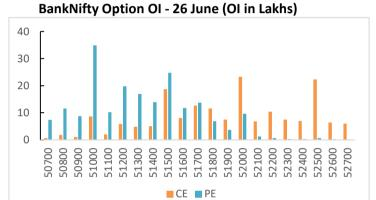


| DERIVATIVES INDICATORS |              |              |           |                 |  |  |  |
|------------------------|--------------|--------------|-----------|-----------------|--|--|--|
|                        | Last Closing | Previous Day | Changes % | Out Come        |  |  |  |
| NIFTY JUNE FUT         | 23543.20     | 23487.30     | 0.24%     | Neutral         |  |  |  |
| NIFTY OI (Total)       | 15588025     | 15308100     | 1.83%     | Neutrai         |  |  |  |
| BANKNIFTY JUNE FUT     | 51751.05     | 51613.35     | 0.27%     | Neutral         |  |  |  |
| BANKNIFTY OI (Total)   | 2944335      | 2914350      | 1.03%     | Neutrai         |  |  |  |
| FINNIFTY JUNE FUT      | 23091.20     | 22980.50     | 0.48%     | Long Puildun    |  |  |  |
| FINNIFTY OI (Total)    | 91655        | 82725        | 10.79%    | Long Buildup    |  |  |  |
| MIDCPNIFTY JUNE FUT    | 12303.65     | 12169.15     | 1.11%     | Long Buildun    |  |  |  |
| MIDCPNIFTY OI (Total)  | 2678300      | 2075100      | 29.07%    | Long Buildup    |  |  |  |
| NIFTY PCR - OI         | 1.14         | 1.04         | 9.62%     | Neutral         |  |  |  |
| INDIA VIX              | 14.06        | 13.18        | 6.66%     | High volatility |  |  |  |

### **WEEKLY OPTION'S OPEN INTEREST**

Nifty Option OI - 27 June (OI in Lakhs)

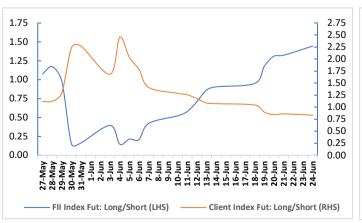




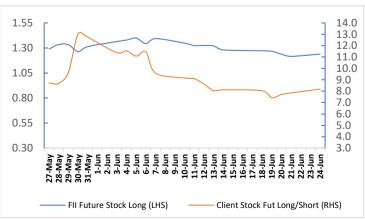
| FII DERIVATIVES STATISTICS (In Cr.) |         | Securities in Ban For Trade Date 25-JUN-2024:               |
|-------------------------------------|---------|---|
| INDEX FUTURES                       | 1776.09 | BALRAMCHIN CHAMBLFERT GNFC GRANULES INDUSTOWER PEL PNB SAIL |
| INDEX OPTIONS                       | 757.73  |   |
| STOCK FUTURES                       | 3263.72 |   |
| STOCK OPTIONS                       | -129.72 |   |

### Participant wise Open Interest (no. of contracts)

### Fiis Vs Client Index Fut Long Short Ratio



### Fiis Vs Client Stock Fut Long Short Ratio





# Retail Research Technical & Fundamental Calls for the Month of June-2024

### Positional Calls (For 1-3 Months)

| Date   | Company    | Rec  | Rec Price   | Stop Loss | Target      | Status | Net Returns% |
|--------|------------|------|-------------|-----------|-------------|--------|--------------|
| 05-Mar | TRIDENT    | Accu | 38.94       | 34.64     | 47.64-51.64 | Open   |              |
| 07-May | ITC        | Accu | 424.5-434.5 | 408.5     | 468-495     | Open   |              |
| 24-May | INDUSTOWER | Accu | 312.5-352   | 290       | 450-500     | Open   |              |
| 04-Jun | RELIANCE   | Accu | 2815-2915   | 2740      | 3100-3200   | Open   |              |
| 06-Jun | TATACONSUM | Accu | 1080-1120   | 1045      | 1220-1280   | Open   |              |
| 07-Jun | TATAMOTORS | Accu | 915-955     | 890       | 1020-1100   | Open   |              |
| 13-Jun | CAPLIPOINT | Accu | 1355-1395   | 1290      | 1530-1630   | Open   |              |
| 14-Jun | WIPRO      | Accu | 458-478     | 438       | 520-570     | Open   |              |
| 18-Jun | UNITDSPR   | Accu | 1195-1240   | 1150      | 1340-1430   | Open   |              |
| 19-Jun | IDFC       | Accu | 117.5-120.5 | 113       | 128-135     | Open   |              |
| 19-Jun | KAJARIACER | Accu | 1315-1355   | 1265      | 1440-1520   | Open   |              |
| 20-Jun | COALINDIA  | Accu | 462-474     | 448       | 500-530     | Open   |              |
| 20-Jun | FLUOROCHEM | Accu | 3320-3420   | 3180      | 3670-3900   | Open   |              |
| 21-Jun | COFORGE    | Accu | 5280-5450   | 5145      | 5800-6000   | Open   |              |
| 21-Jun | GNFC       | Accu | 696-726     | 675       | 780-840     | Open   |              |

### Investment Idea (For Long Term)

| Date   | Company    | Rec  | Rec Price | Target | Status | Net Returns% |
|--------|------------|------|-----------|--------|--------|--------------|
| 01-Apr | AIAENG     | Accu | 3650-3690 | 4909   | Open   |              |
| 03-Jan | TCI        | Accu | 825-835   | 1080   | Open   |              |
| 24-Jan | APLAPOLLO  | Accu | 1495-1505 | 2077   | Open   |              |
| 29-Jan | AUTOAXLES  | Accu | 2120-2130 | 2906   | Open   |              |
| 23-Feb | ASTRAL     | Accu | 2080-2100 | 2627   | Open   |              |
| 25-Apr | CAPLIPOINT | Accu | 1320-1330 | 1675   | Open   |              |
| 14-May | CIEINDIA   | Accu | 480-490   | 617    | Open   |              |
| 05-Jun | ITDCEM     | Accu | 380-390   | 505    | Open   |              |
| 21-Jun | PGEL       | Accu | 3190-3230 | 4120   | Open   |              |

For More Information on Retail Research Products please visithttps://www.investmentz.com/research-services



#### **Retail Research Desk:**

Devang Shah E: devang.shah@acm.co.in

Neeraj Sharma E: neeraj.sharma@acm.co.in

Hrishikesh Yedve E: hrishikesh.yedve@acm.co.in

Ruchi Jain E: ruchi.jain@acm.co.in

Kamlesh Jain E: kamlesh.jain@acm.co.in

Email: retailresearch@acm.co.in

Research Analyst Registration Number: INH000002483

CIN: U65990MH1993PLC075388











Information pertaining to Asit C. Mehta Investment Interrmediates Limited (ACMIIL):

ACMIIL is a SEBI registered Stock Broker, Merchant Banker, Portfolio Manager, Research Analyst and Depository Participant. It is also a AMFI registered Mutual Fund Distributor. Its associate/group companies are Asit C. Mehta Commodity Services Limited, Nucleus IT Enabled Services, and Asit C. Mehta Financial Services Limited (all providing services other than stock broking, merchant banking and portfolio management services.).

Disclosures

ACMIIL/its associates and its Research analysts have no financial interest in the companies covered on the report. ACMIIL/its associates and Research analysts did not have actual/beneficial ownership of one per cent or more in the companies being covered at the end of month immediately preceding the date of publication of the research report. ACMIIL/its associates or Research analysts have no material conflict of interest, have not received any compensation/benefits for any reason (including investment banking/ merchant banking or brokerage services) from either the companies concerned/third parties with respect to the companies covered in the past 12 months. ACMIIL/its associates and research analysts have neither

managed or co-managed any public offering of securities of the companies covered nor engaged in market making activity for the companies being covered. Further, the companies covered neither are/nor were a client during the 12 months preceding the date of the research report. Further, the Research analyst/s covering the companies covered herein have not served as an officer/director or employee of the companies being covered Disclaimer:

This report is based on information that we consider reliable, but we do not represent that it is accurate or complete and it should not be relied upon such. ACMIIL or any of its affiliates or employees shall not be in any way responsible for any loss or damage that may arise to any person from any inadvertent error in the information contained in the report. To enhance transparency we have incorporated a Disclosure of Interest Statement in this document. This should however not be treated as endorsement of the views expressed in the report.

You are also requested to refer to the disclaimer (which is deemed to be part and parcel and is applicable to this research report as well) :http://www.investmentz.com/disclaimer www.investmentz.com